AutroSafe/BU-70 interface module - BSL-337

AutroSafe interactive fire detection system Product datasheet

Features

- Enables transmission of alarm messages (detection zone text) from an AutroSafe panel to BU-70 display units and BU-100/BU-101parallel operation panels
- Presents alarms and prealarms in BU panel displays
- Indication of faults on BU panel LEDs
- Simple and cost effective retrofitting with AutroSafe
- A maximum of 16 BU panels can be connected to an AutroCom port
- Converts AutroCom protocol to ASSP protocol
- DIN rail mounting



The AutroSafe/BU-70 Interface BSL-337 allows BU panels (BU-70 display units and BU-100/BU-101 parallel operation panels) in existing BS-100 systems to be interfaced to AutroSafe series fire detection panels.

The purpose of the BSL-337 interface is to convert data transmitted from AutroSafe, via a RS232 serial connection using the AutroCom protocol, into the proprietary communication protocol ASSP (Autronica Standard Short Protocol for BU panel communication).

The RS232/20mA current loop converter BSL-12/2 must be used to convert RS232 to 20mA current loop communication.

In a new AutroSafe system installation old BS-100 control panels can thus be removed, while BU panels and existing cabling still can be used. Furthermore, using the BS-100 Loop converter BSD-330 also enables the connection of existing BS-100 loops. This interface solution allows a simple and cost effective retrofitting with AutroSafe.

Messages transmitted to/from AutroSafe

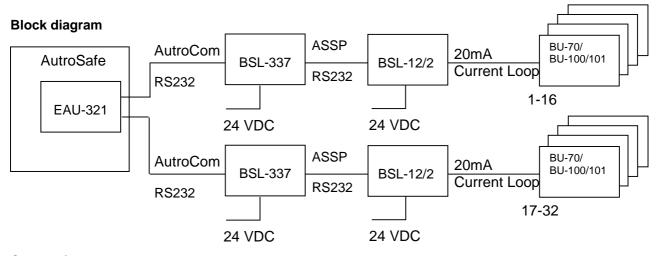
Alarms, prealarms, more alarms, LED On/Off Reset commands (resetting all BU-panel tables and panels).

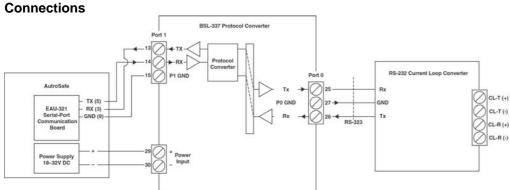
RESET and SILENCE commands can be transmitted from the BU-100 panels (parallel operation panels) to the AutroSafe system by operating the RESET button and SILENCE button (silence alarm) on the BU-100 panel.



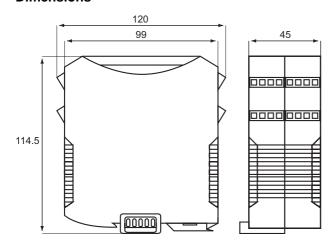
Technical specifications				
Physical				
Dimensions (mm)	114,5 x 120 x 45 (HxDxW)			
Weight	250g			
Mounting	TS-35 DIN rail (internally or externally to AutroSafe panels)			
Materials	PC/ABS			
Colour	Green			
Interface				
Ports	Two asynchronous ports +	service port		
BU-70 communication	Port 0 RS232 1200 baud			
AutroSafe communication	Port 1 RS232 9600 baud, 8, N, 1			
Service PC	Service port RS232 115200 baud, 8, N, 1			
Protocol convertion	Port 0: Autronica Standard Short Protocol (ASSP) Port 1: AutroCom protocol			
Cable terminals	Plug in screw connection, maximum 2.5mm² cable			
Interface options				
Port 0 (to BU-70)	RS232 (maximum length 10m)			
Port 1 (to EAU-321)	RS232 (maximum length 10m)			
Power				
Power supply (from AutroSafe)	18 - 32 VDC			
Current consumption	Typically 150 - 200mA @ 24 VDC			
Environmental	•			
Working temperature	-10-+60°C			
Storage temperature	-25-+70°C			
Relative humidity (operating and storage)	10-95%, RH (non condensing)			
Degree of protection	IP20			
EMC compliance				
EMC compliance	IEC 60945			
Emissions	EN 50081-2 (94)			
Immunity	EN 50082-2 (95)			







Dimensions



Part number	Description
116-BSL-337	AutroSafe/BU-70 interface module
116-EAU-321*	Serial port communication board
116-BSL-12/2*	RS232/20mA current loop converter

^{*} See separate datasheet.

See also datasheets on BU-70 and BU-100/101.

Terminal	Function	Terminal	Function
1	NC	17	NC
2	NC	18	NC
3	NC	19	NC
4	NC	20	NC
5	NC	21	Service port, TX, RS232
6	NC	22	Service port, RX, RS232
7	NC	23	Service port, RS232, Signal reference
8	NC	24	NC
9	NC	25	Port 0, TX, RS232
10	NC	26	Port 0, RX, RS232
11	NC	27	Port 0, Signal reference
12	NC	28	Port 0, Instrument earth
13	Port 1, TX, RS232	29	+24 VDC input
14	Port 1, RX, RS232	30	0 VDC input
15	Port 1, Signal reference	31	Instrument earth, common
16	Port 1, Instrument earth	32	Protective earth, common

AUTRONICA FIRE AND SECURITY AS

Head office, NO-7483 Trondheim, Norway Tel: +47 73 58 25 00, fax: +47 73 58 25 01, e-mail: info@autronicafire.no Oil and Gas division, Stavanger, Norway Tel: +47 51 84 09 00, fax: +47 51 84 09 99

Maritime division, Spikkestad, Norway Tel: +47 31 29 55 00, fax: +47 31 29 55 01